

MONITORING REPORT 14TH EDITION





About Fairtrade

Fairtrade International is a nonprofit, multi-stakeholder association that promotes fairer conditions for international trade, empowers smallscale farmers and workers, and fosters sustainable livelihoods.

Fairtrade International develops and maintains the internationallyagreed Fairtrade Standards, owns the FAIRTRADE Mark, and supports the international Fairtrade system. Three regional Fairtrade producer networks representing 2 million farmers and workers co-own the international Fairtrade system, which also includes the independent certification body FLOCERT, and Fairtrade organisations in more than 25 countries that promote Fairtrade to business and consumers. For more information, visit www.fairtrade.net

Cover image: Roberto Carlos Costa harvests oranges on a plantation that is a member of Coperfam cooperative in Brazil. This page: Konan Amalan Cécile, Ivorian cocoa farmer, fills her sack with harvested cocoa pods.

About this report

Fairtrade International publishes annual data on the scope and impact of Fairtrade for farmers, workers and their communities. This report represents an overview of select monitoring data from 2021 unless otherwise indicated. A description of the data sources used for this report is on page 22. Additional product-specific data can be found at **www.fairtrade.net/impact**



More than **2 million** farmers & workers in Fairtrade certified producer organisations





of workers are women

Fairtrade certified producer organisations

47% of all Fairtrade farmers produce coffee



1,930

in 70 countries

39% of all Fairtrade workers produce flowers & plants

€201.6 million

in Fairtrade Premium paid to producers in 2021



41%

of all Fairtrade Premium funds paid to producer organisations in 2021 were from sales of Fairtrade coffee



Small-scale producer organisations



invested 32%

of their Fairtrade Premium into improving production and farming practices and **22%** in financial benefits for farmers

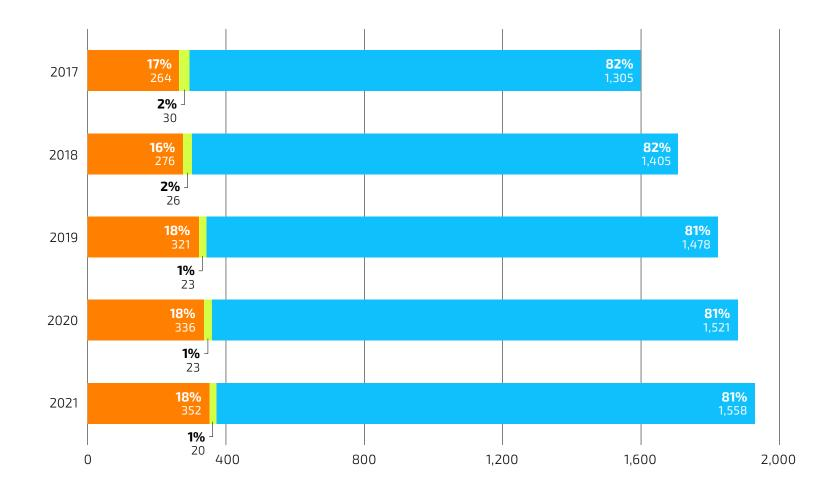
Workers on Fairtrade certified plantations

allocated 68%

of their Fairtrade Premium to social investments, including education, healthcare and housing

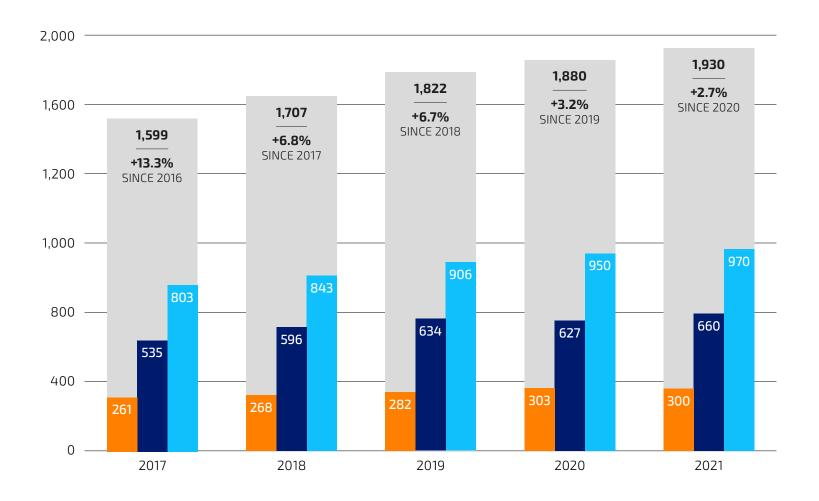


GLOBAL GROWTH IN THE NUMBER OF FAIRTRADE CERTIFIED PRODUCER ORGANISATIONS 2017-2021



📕 Hired labour 💦 Contract production 🗧 Sma

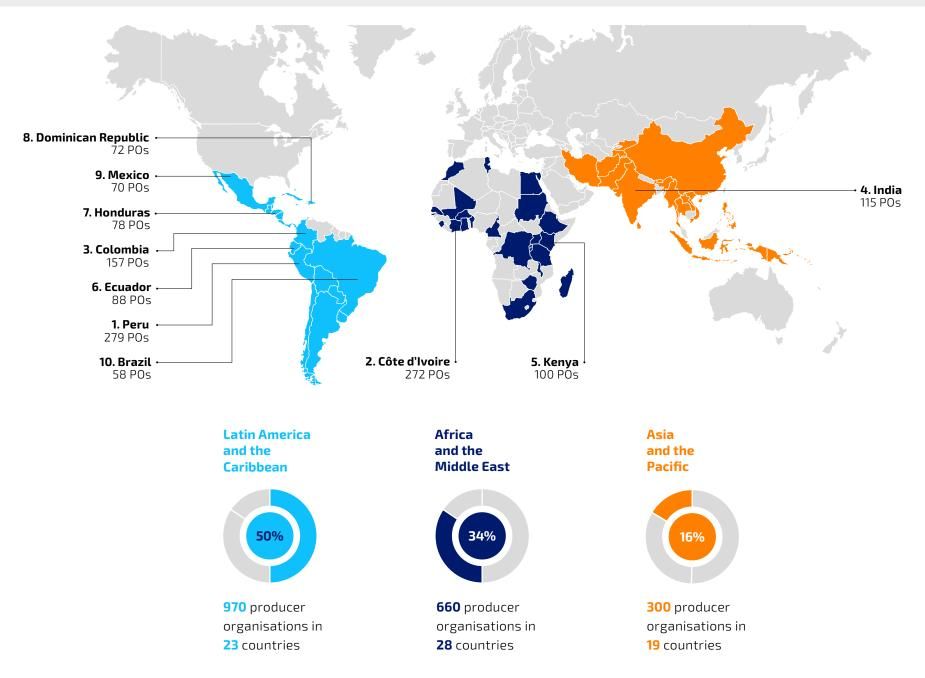
REGIONAL GROWTH IN THE NUMBER OF FAIRTRADE CERTIFIED PRODUCER ORGANISATIONS 2017-2021



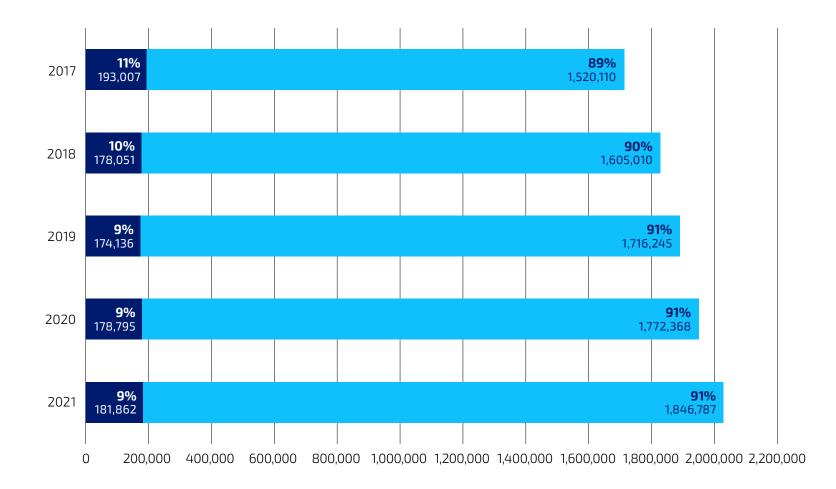
Asia and the Pacific

Africa and the Middle East

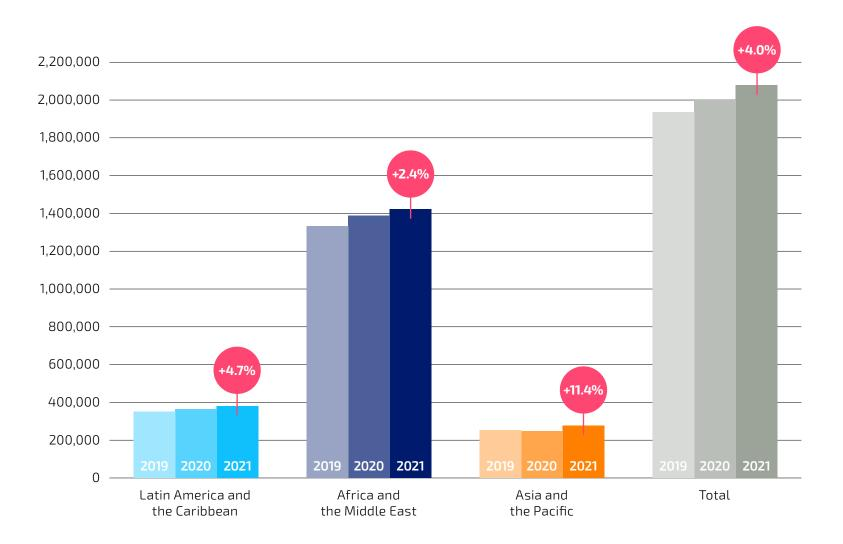
FAIRTRADE PRODUCER COUNTRIES BY NUMBER OF CERTIFIED PRODUCER ORGANISATIONS 2021



DISTRIBUTION OF FAIRTRADE FARMERS AND WORKERS 2021

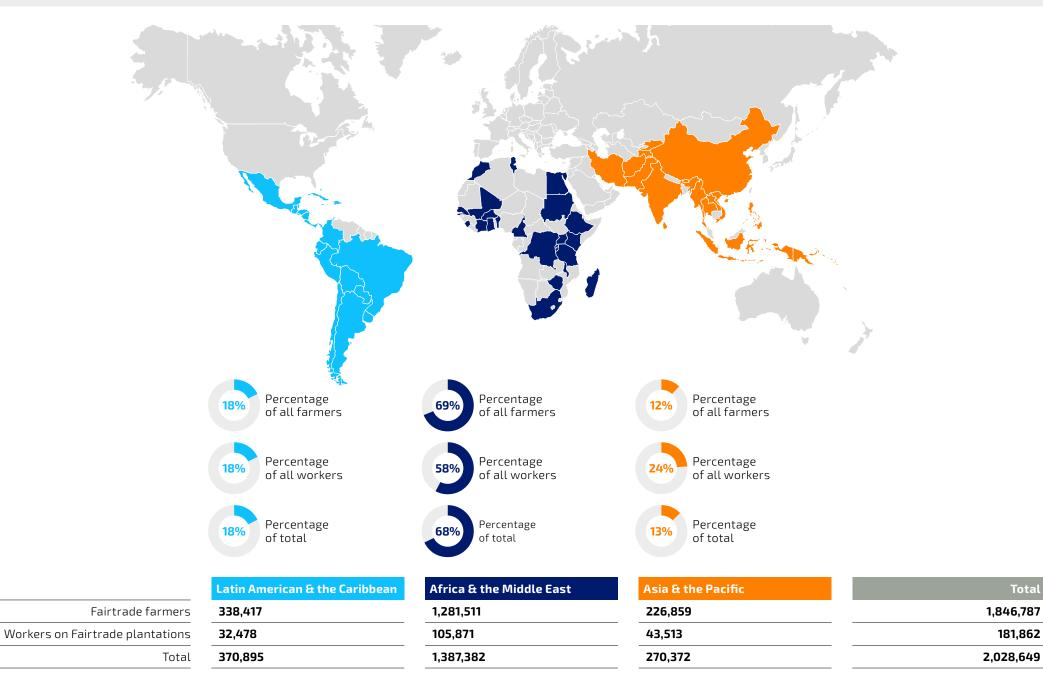


GROWTH IN THE NUMBERS OF FAIRTRADE FARMERS AND WORKERS 2019-2021



Percentage change 2020-2021

DISTRIBUTION OF FAIRTRADE FARMERS AND WORKERS 2021



NUMBER OF FAIRTRADE FARMERS AND WORKERS BY PRODUCT 2021

Coffee	SP.
Farmers	872,916
Workers	-
Total	872,916
Percentage of all Fairtrade farmers & workers	43%

Flowers and plants	-CDD-
Farmers	-
Workers	71,060
Total	71,060
Percentage of all Fairtrade farmers & workers	4%

Bananas	À
Farmers	10,223
Workers	25,672
Total	35,895
Percentage of all Fairtrade farmers & workers	2%

Теа	A
Farmers	347,287
Workers	53,115
Total	400,402
Percentage of all Fairtrade farmers & workers	20%

Cane sugar	S
Farmers	49,709
Workers	-
Total	49,709
Percentage of all Fairtrade farmers & workers	2%

Other	products	

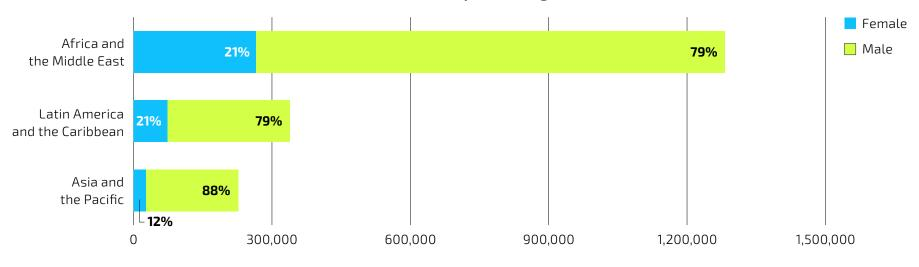
Farmers	69,272
Workers	32,015
Total	101,287
Percentage of all Fairtrade farmers & workers	5%

Сосоа	
Farmers	457,347
Workers	-
Total	457,347
Percentage of all Fairtrade farmers & workers	23%

Seed cotton	S
Farmers	40,033
Workers	-
Total	40,033
Percentage of all Fairtrade farmers & workers	2%

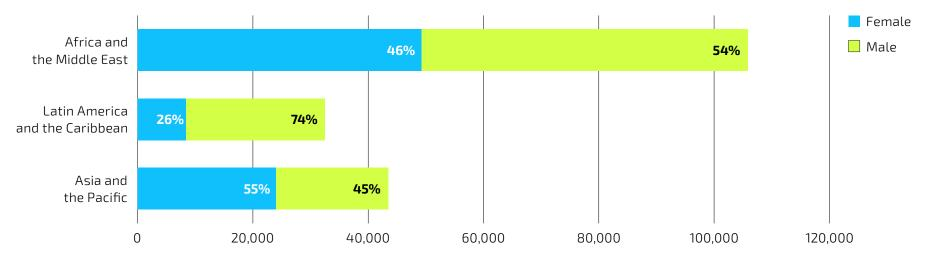
All products	
Farmers	1,846,787
Workers	181,862
Total	2,028,649
Percentage of all Fairtrade farmers & workers	100%

WOMEN'S PARTICIPATION IN FAIRTRADE 2021



Number of female and male farmers in small-scale producer organisations

Number of female and male workers in hired labour organisations



PERCENTAGE OF WOMEN FAIRTRADE FARMERS AND WORKERS BY PRODUCT 2021

Small-scale producer organisations


Product	Percentage of women farmers
Cereals	56%
Dried fruit	36%
Wine grapes	33%
Теа	29%
Rice	26%
Herbs, herbal teas & spices	25%
Fruit juices	23%
Oilseeds and Oleaginous fruit	23%
Banana	21%
Vegetables	20%
Cotton	19%
Coffee	18%
Fresh fruit	18%
Cane sugar	17%
Nuts	17%
Сосоа	16%
Honey	—— 11%
Gold & associated Precious Metals	10%
Total	20%

Hired labour organisations

Product	Percentage of women workers
Flowers and Plants	55%
Теа	50%
Vegetables	47%
Dried fruit	40%
Fresh fruit	39%
Wine grapes	31%
Herbs, herbal teas & spices	23%
Sportsballs	18%
Banana	16%
Grand Total	45%

TOTAL PRODUCTION OF FAIRTRADE CERTIFIED PRODUCTS 2021 (METRIC TONNES*)

*EXCEPT WHERE NOTED



15

FAIRTRADE SALES VOLUMES REPORTED BY PRODUCT 2019-2021

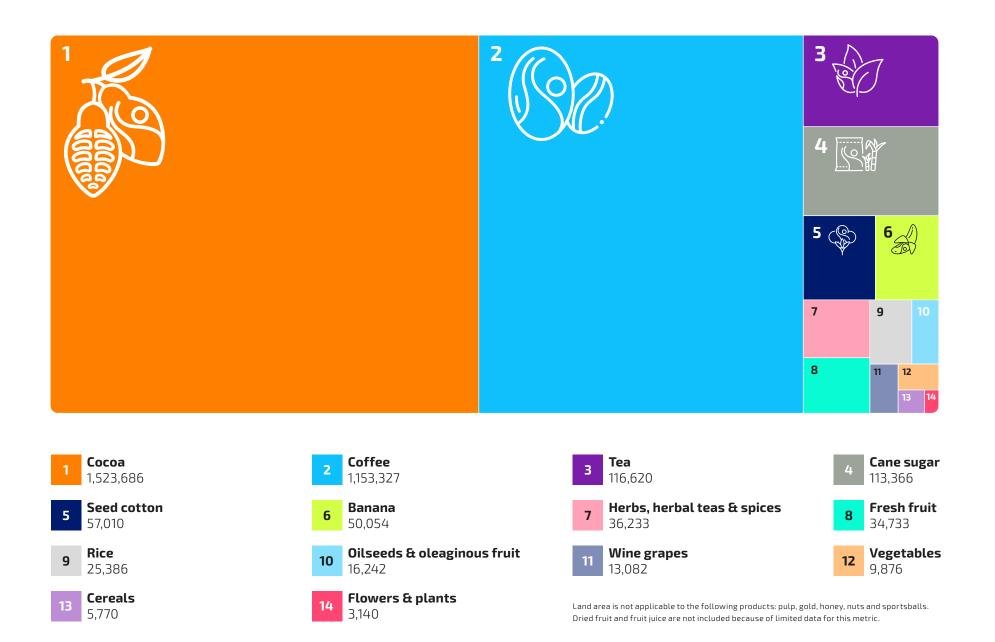
Product	2019	2020	2021	Unit
Bananas	773,430	750,636*	739,111	MT
Cane sugar	175,855	120,230	180,348	MT
Сосоа	250,473	175,412	241,455	MT
Coffee	226,254	226,338	222,328	MT
Cotton	10,591	12,511*	10,903	MT
Теа	8,106	8,641*	7,690	MT
Dried fruit	329	166	160	MT
Fresh fruit	117,735	113,549	103,258	MT
Fruit juices & pulp	4,883	2,620	287	MT
Herbs, herbal teas & spices	15,773	8,432	8,010	MT
Honey	4,580	4,020	2,486	MT
Nuts	13,141	14,081	17,756	MT
Oilseeds and oleaginous fruit	16,886	20,344	14,605	MT
Rice	9,659	9,562	9,756	MT
Wine grapes	56,894	45,269	40,568	MT
Vegetables	3,205	3,160	5,315	MT
Cereals	3,763	3,679	1,382	MT

MT = metric tonnes

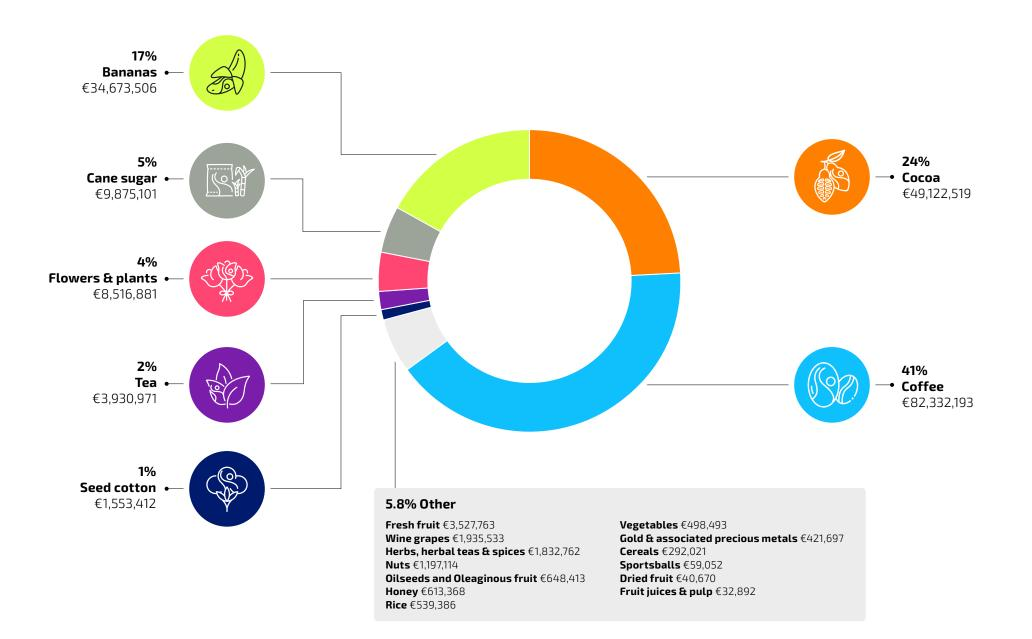
*Figures have been updated to reflect sales reported after the 2020 deadline which changed the previously reported values by more than one percent.

Flowers and Plants	959,093,807	951,936,302	1,150,969,654	Stems
Sportsballs	195,791	186,226	142,546	ltems
Gold & associated Precious Metals	80	112	27	kg

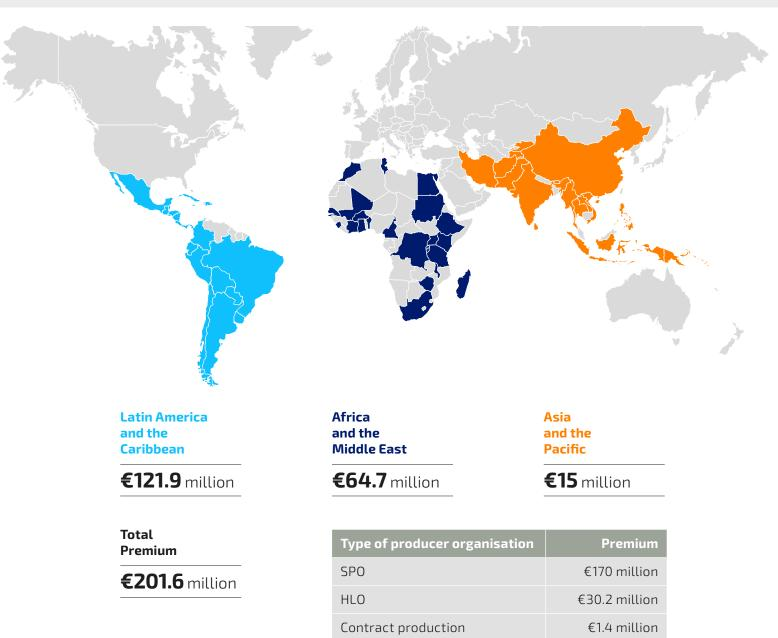
TOTAL AREA OF CULTIVATION OF FAIRTRADE PRODUCTS 2021 (HECTARES)



FAIRTRADE PREMIUM GENERATED BY PRODUCT 2021



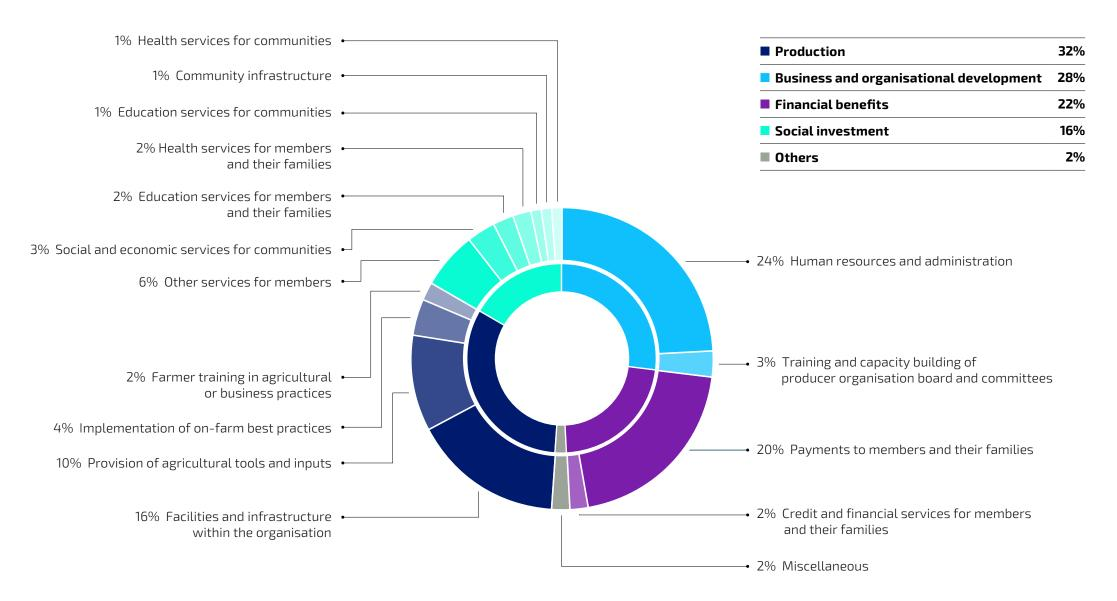
FAIRTRADE PREMIUM GENERATED BY TYPE OF PRODUCER ORGANISATION AND REGION 2021



Total

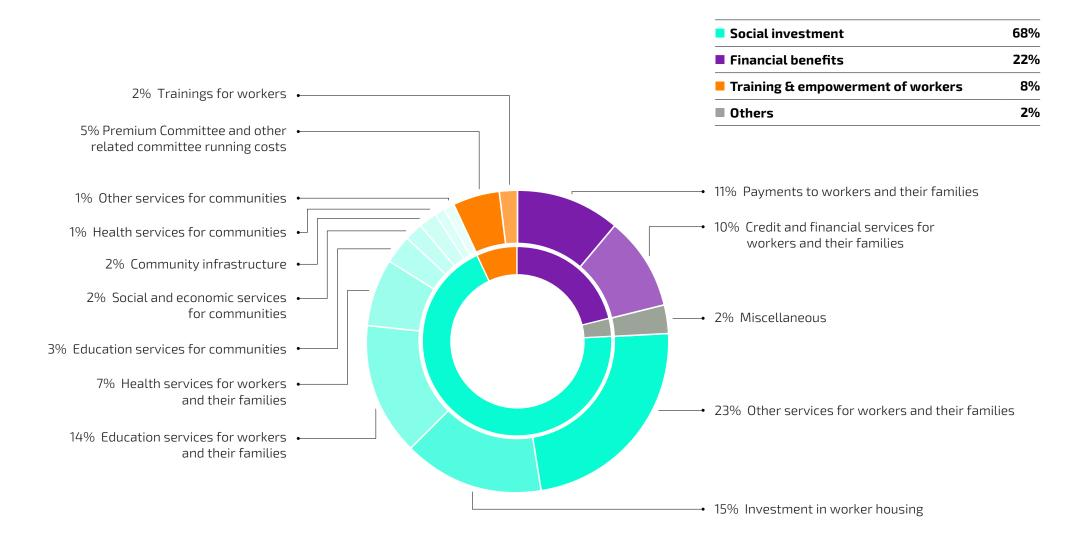
€201.6 million

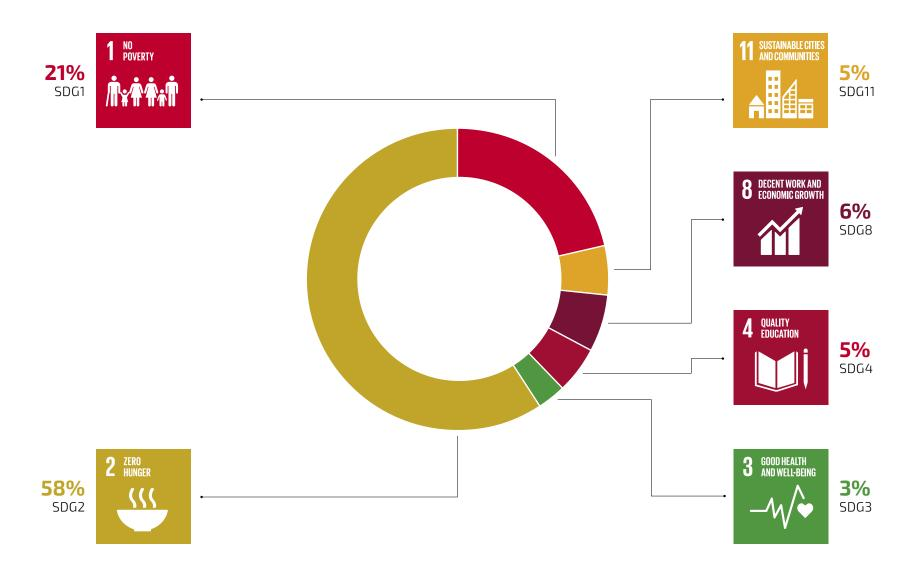
USE OF FAIRTRADE PREMIUM BY SMALL-SCALE PRODUCER ORGANISATIONS 2021



20

USE OF FAIRTRADE PREMIUM BY HIRED LABOUR ORGANISATIONS 2021





This graph shows the proportion of Fairtrade Premium that producers have chosen to spend on projects related to one of the 17 UN Sustainable Development Goals (SDGs). You can find additional information at: **www.fairtrade.net/impact/fairtrade-premium-spending-by-sdg**

21

About the data in this report

The monitoring data in this report come from two sources: Fairtrace and CODImpact.

Fairtrace stores all transactions in a given year from Fairtrade Premium payers. Fairtrade Premium generated and sales volumes for the top seven products (bananas, cocoa, coffee, cotton, flowers and plants, sugar and tea) are reported through Fairtrace.

The CODImpact monitoring dataset contains data collected from producer organisations during audits. Not all producer organisations are audited in a given year, in which case the data are completed using the latest available record. CODImpact is the data source for production volume, area of cultivation, number of farmers and workers, and Fairtrade Premium use. It is also the source of Fairtrade sales and Premium data for all other products not in Fairtrace. The data have been extensively checked and cleaned. However, in a monitoring project of this magnitude there may be some areas of inaccuracy, such as:

- There may be missing information from Fairtrade certified producer organisations that is not taken into account because of quality.
- There may be missing information in some questionnaires from certified producer organisations that was not reported by auditors.
- There may be wrong data or data that were not validated.
- Figures are subject to change. Data may change in the future after receiving new reports or as a result of continuous data quality checks.

The number of certified organisations is counted as the number of producer organisations at the end of the calendar year with any of the following certification statuses: certified, suspended or permission to trade. Under the terms of confidentiality agreements with Fairtrade certified producer organisations, data may only be publicly reported in aggregate form. Displaying the data is restricted to not in any way expose sensitive information belonging to a single producer organisation, Fairtrade Premium payer or trader. Where there are fewer than three Fairtrade certified producer organisations in a country, and market-sensitive business information could be deduced, we do not report aggregated data on the producer organisations.

Disclaimer

Fairtrade International is not responsible for the accuracy of the data. The report has been compiled to the best of our knowledge and is provided for informational purposes only. Fairtrade International reserves the right to update the monitoring data as new information becomes available. Data quality checks are performed continuously, thus the data presented can change in future reports. The data are provided 'as is' and no warranty of any kind is given for the accuracy and reliability of the data. Fairtrade International will not be liable for any claims or damages related to the quality and completeness of the data, as far as it is permitted under law.



Bonner Talweg 177, 53129 Bonn, Germany Telephone +49 (0) 228 94 92 30 · Fax +49 (0) 228 24 21 713 info@fairtrade.net · www.fairtrade.net

Photo credits: cover © Fairtrade Deutschland / Santiago Engelhardt; p2 © Mohamed Aly Diabaté/Fairtrade International/Fairpicture