


About Fairtrade

Fairtrade International is a nonprofit, multi-stakeholder association that promotes fairer conditions for international trade, empowers smallscale farmers and workers, and fosters sustainable livelihoods.


Fairtrade International develops and maintains the internationally-agreed Fairtrade Standards, owns the FAIRTRADE Mark, and supports the international Fairtrade system. Three regional Fairtrade producer networks representing 1.9 million farmers and workers co-own the international Fairtrade system, which also includes the independent certification body FLOCERT, and Fairtrade organizations in more than 25 countries that promote Fairtrade to business and consumers. For more information, visit www.fairtrade.net

About this report

Fairtrade International publishes annual data on the scope and impact of Fairtrade for farmers, workers and their communities. This report represents an overview of select monitoring data from 2020 unless otherwise indicated. A description of the data sources used for this report is on page 22. Additional product-specific data can be found at www.fairtrade.net/impact







More than

1.9 million

farmers & workers in Fairtrade certified producer organizations



17% of farmers



41% of workers






1,880

Fairtrade certified producer organizations in 71 countries



47% of all Fairtrade farmers produce coffee



41% of all Fairtrade workers produce flowers

€191 million

in Fairtrade Premium paid to producers in 2020



45%

of all Fairtrade
Premium funds
paid to producer
organizations
in 2020 were
from sales of
Fairtrade coffee



Small-scale producer organizations



invested 48%

of their Fairtrade Premium in services for members, such as farm supplies and cash payments Workers on Fairtrade certified plantations

invested 80%

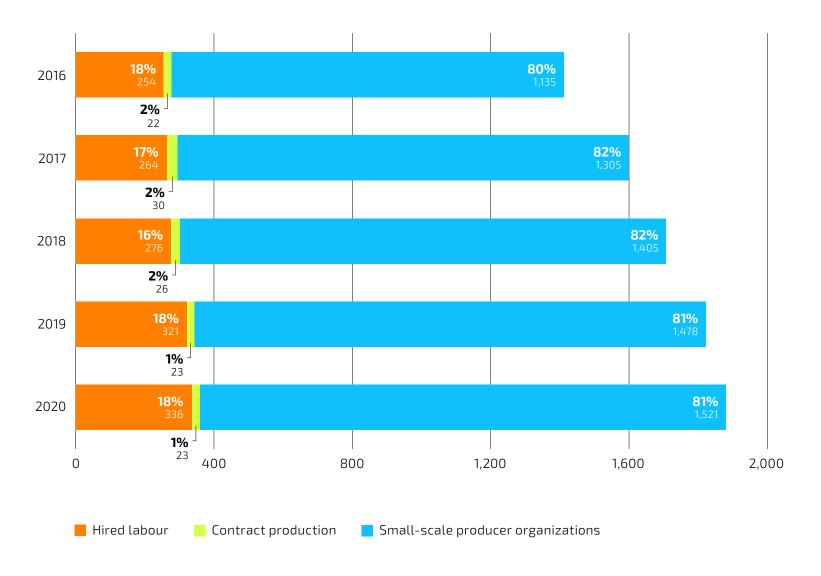
of their Fairtrade Premium in services including education, healthcare, housing and financial services





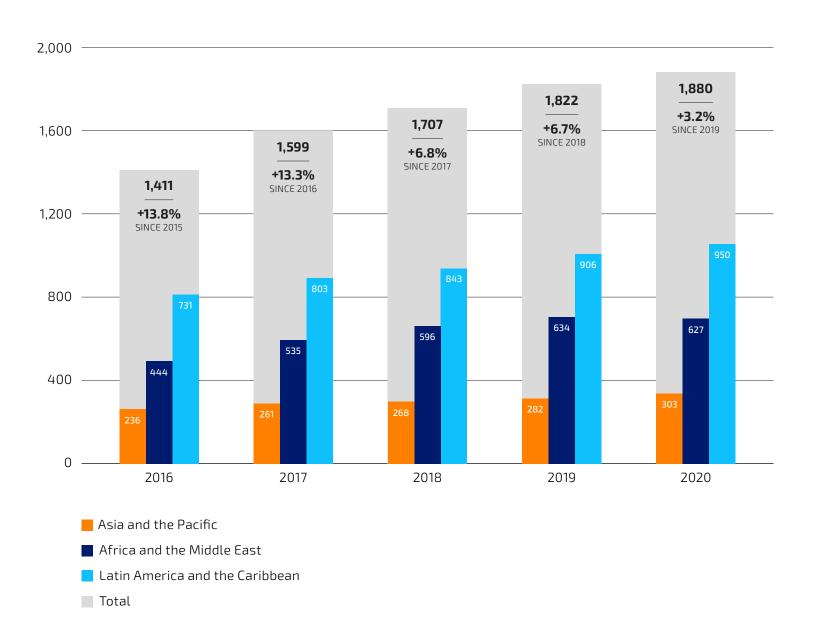


GLOBAL GROWTH IN THE NUMBER OF FAIRTRADE CERTIFIED PRODUCER ORGANIZATIONS 2016-2020



The **Fairtrade Standard for Contract Production** is available as a temporary measure for certain producer organizations that are not yet democratically organized but have a partnership with an external entity (such as an exporter or NGO) that will assist them to form an independent organization. It applies to certain products and regions.

REGIONAL GROWTH IN THE NUMBER OF FAIRTRADE CERTIFIED PRODUCER ORGANIZATIONS 2016-2020



FAIRTRADE PRODUCER COUNTRIES BY NUMBER OF CERTIFIED PRODUCER ORGANIZATIONS 2020



Latin America and the Caribbean



950 producerorganizations in22 countries

Africa and the Middle East



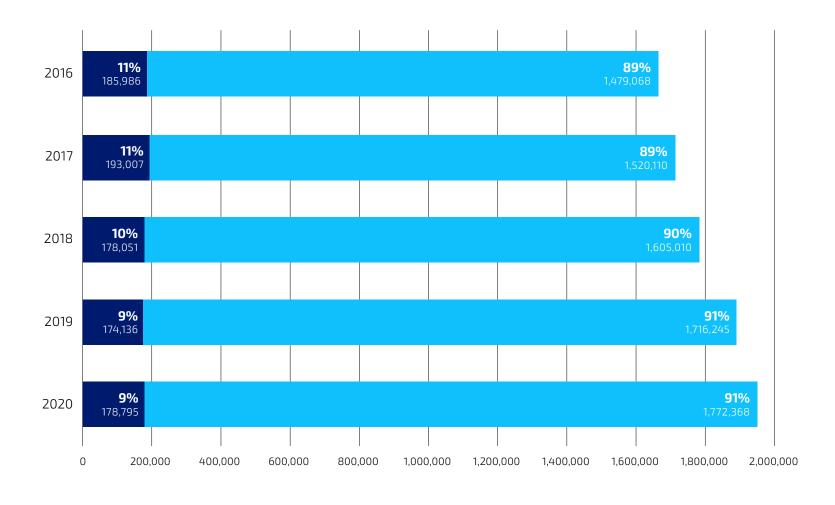
627 producer organizations in **28** countries

Asia and the Pacific



303 producerorganizations in21 countries

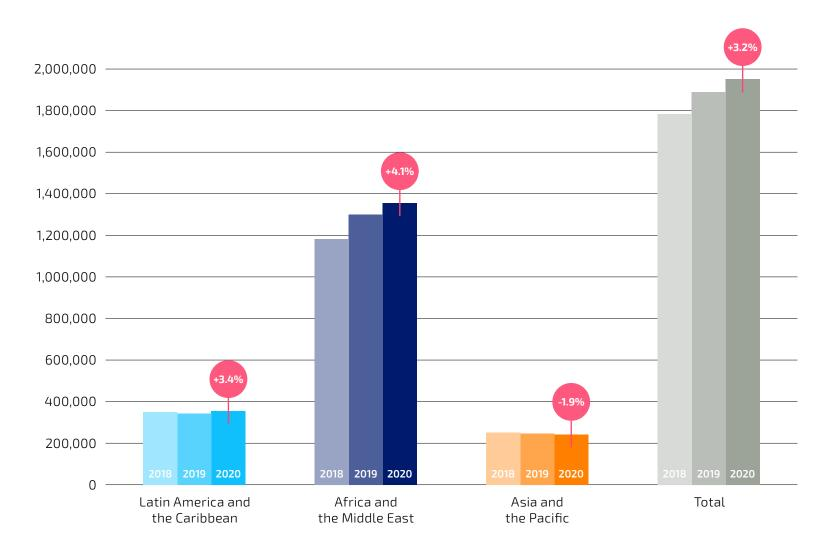
NUMBER OF FAIRTRADE FARMERS AND WORKERS 2016-2020



Workers

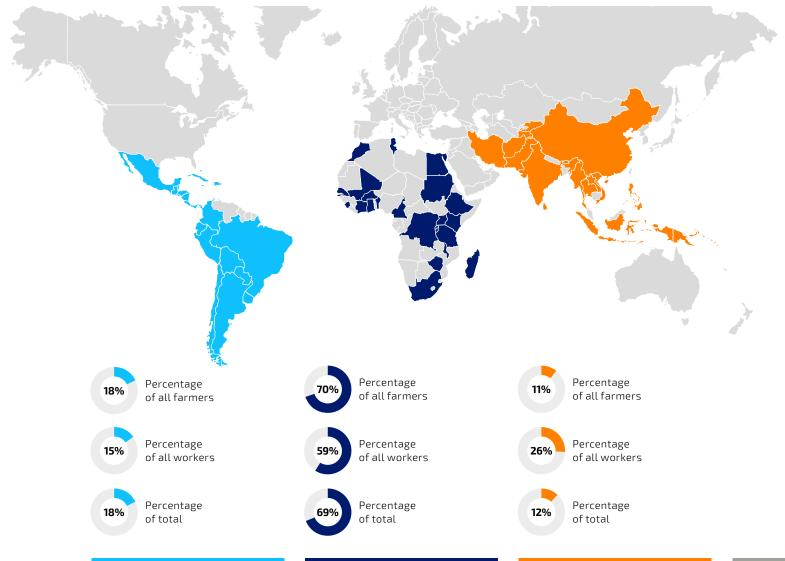
Farmers

GROWTH IN THE NUMBERS OF FAIRTRADE FARMERS AND WORKERS 2018-2020



Percentage change 2019-2020

DISTRIBUTION OF FAIRTRADE FARMERS AND WORKERS 2020



Fairtrade farmers

Workers on Fairtrade plantations

Total

Africa and the Middle East
1,249,409
104,885
1,354,294

Asia and the Pacific	Total
196,104	1,772,368
46,611	178,795
242,715	1,951,163

NUMBER OF FAIRTRADE FARMERS AND WORKERS BY PRODUCT 2020

Coffee	
Farmers	838,116
Workers	0
Total	838,116
Percentage of all Fairtrade farmers and workers	43%

Tea	
Farmers	335,274
Workers	55,148
Total	390,422
Percentage of all Fairtrade farmers and workers	20%

Cocoa	
Farmers	440,226
Workers	0
Total	440,226
Percentage of all Fairtrade farmers and workers	23%

Flowers and plants	-()
Farmers	0
Workers	73,220
Total	73,220
Percentage of all Fairtrade farmers and workers	4%

Cane sugar	
Farmers	36,731
Workers	0
Total	36,731
Percentage of all Fairtrade farmers and workers	2%

Seed cotton	
Farmers	44,480
Workers	0
Total	44,480
Percentage of all Fairtrade farmers and workers	2%

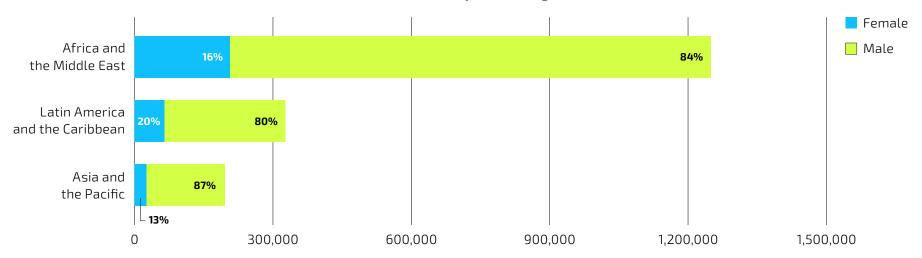
Bananas	
Farmers	10,376
Workers	26,106
Total	36,482
Percentage of all Fairtrade farmers and workers	2%

Other products	
Farmers	67,165
Workers	24,321
Total	91,486
Percentage of all Fairtrade farmers and workers	5%

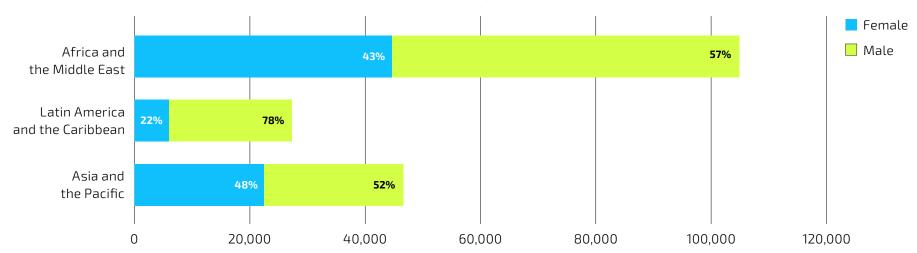
All products	
Farmers	1,772,368
Workers	178,795
Total	1,951,163
Percentage of all Fairtrade farmers and workers	100%

WOMEN'S PARTICIPATION IN FAIRTRADE 2020

Number of female and male farmers in small-scale producer organizations



Number of female and male workers in hired labour organizations

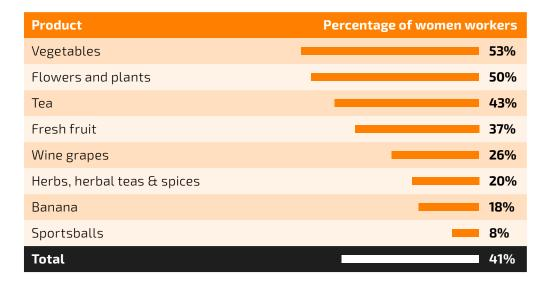


PERCENTAGE OF WOMEN FAIRTRADE FARMERS AND WORKERS BY PRODUCT 2020

Small-scale producer organizations


Product	Percentage of women farmers
Dried fruit	36%
Wine grapes	34%
Cereals	34%
Tea	32%
Herbs, herbal teas & spices	29%
Oilseeds and oleaginous fruit	28%
Rice	26%
Vegetables	21%
Cane sugar	21%
Banana	19%
Cotton	18%
Nuts	18%
Fresh fruit	16%
Coffee	15%
Honey	14%
Pulp	14%
Fruit juices	13%
Cocoa	7%
Gold & associated precious metals	4 %
Total	17%

Hired labour organizations



TOTAL PRODUCTION OF FAIRTRADE CERTIFIED PRODUCTS 2020 (METRIC TONNES*)

*EXCEPT WHERE NOTED



Bananas 1,365,076



Coffee 889,589



Fresh fruit 677,339



Cocoa 609,047



Cane sugar 550,647



Tea 196,712



Wine grapes 148,746



Vegetables 143,085



Oilseeds & oleaginous fruit 72,272



Seed cotton 54,840



Rice 53,972



Nuts 40,630



Herbs, herbal teas & spices 38,992



Honey 10,450



Cereals 4,115

Dried fruit 758






Gold & associated precious metals*
636kg



FAIRTRADE SALES VOLUMES REPORTED BY PRODUCT 2018-2020

Product	2018	2019	2020	Unit
Bananas	686,172	773,430	738,874	MT
Cane sugar	199,210	175,855	120,230	MT
Cocoa	259,692	250,473	175,412	MT
Coffee	214,692	226,254	226,338	MT
Cotton	10,188	10,591	11,759	MT
Tea	9,890	8,106	8,341	MT
Flowers and plants	822,553,192	959,093,807	943,858,882	Stems
Dried fruit	509	329	166	MT
Fresh fruit	53,576	117,735	113,549	MT
Fruit juices	19,732	3,378	1,530	MT
Herbs, herbal teas & spices	14,140	15,773	8,432	MT
Honey	3,574	4,580	4,020	MT
Nuts	12,457	13,141	14,081	MT
Oilseeds and oleaginous fruit	4,826	16,886	20,344	MT
Pulp	721	1,505	1,090	MT
Rice	11,940	9,659	9,562	MT
Wine grapes	49,601	56,894	45,269	MT
Vegetables	4,907	3,205	3,160	MT
Cereals	1,564	3,763	3,679	MT
Sportsballs	141,780	195,791	186,226	Items
Gold & associated precious metals	-	80	112	kg

TOTAL AREA OF CULTIVATION OF FAIRTRADE PRODUCTS 2020 (HECTARES)





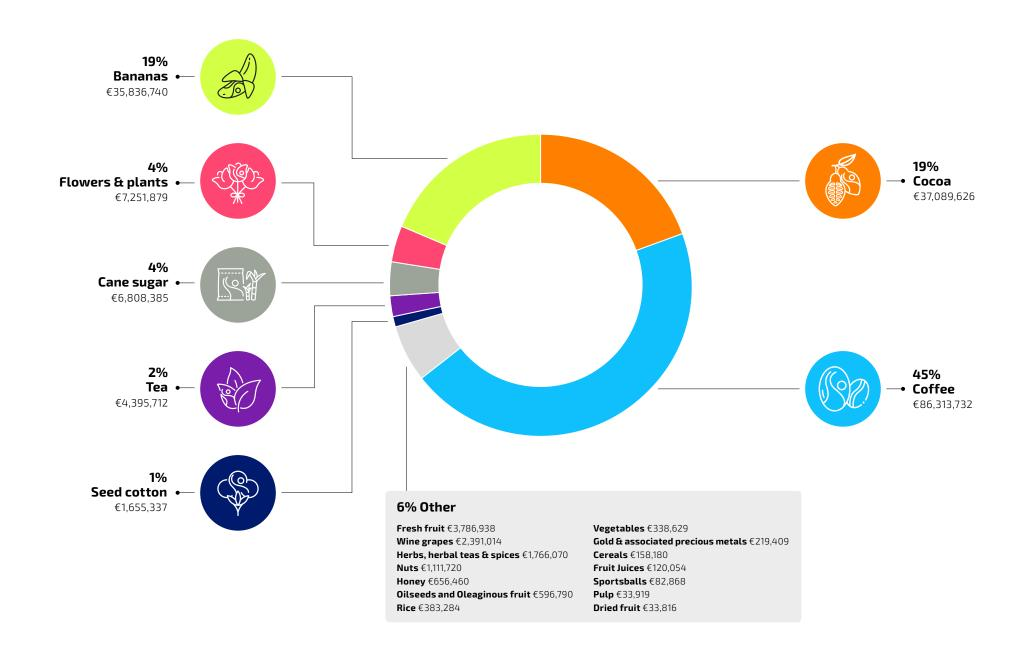
- 6 Banana 48,583
- Vegetables 8,915

- 2 **Coffee** 1,127,766
- 7 **Fresh fruit** 30,931
- 12 Oilseeds and oleaginous fruit
- **Tea** 124,954
- 8 Herbs, herbal teas & spices 25,813
- 13 Cereals 5,316

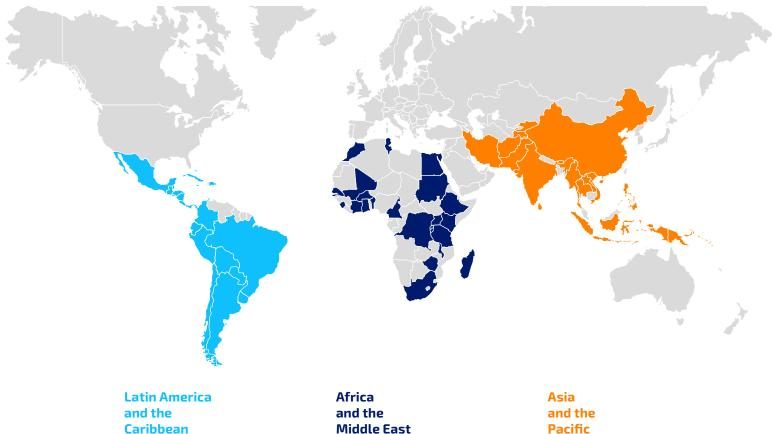
- Cane sugar 104,868
- **9** Rice 20,982
- Flowers and plants 3,355

- Seed cotton 62,041
- Wine grapes 12,865
- Dried fruit 224

FAIRTRADE PREMIUM GENERATED BY PRODUCT 2020



FAIRTRADE PREMIUM GENERATED BY TYPE OF PRODUCER ORGANIZATION AND REGION 2020



€126.8 million

Total Premium

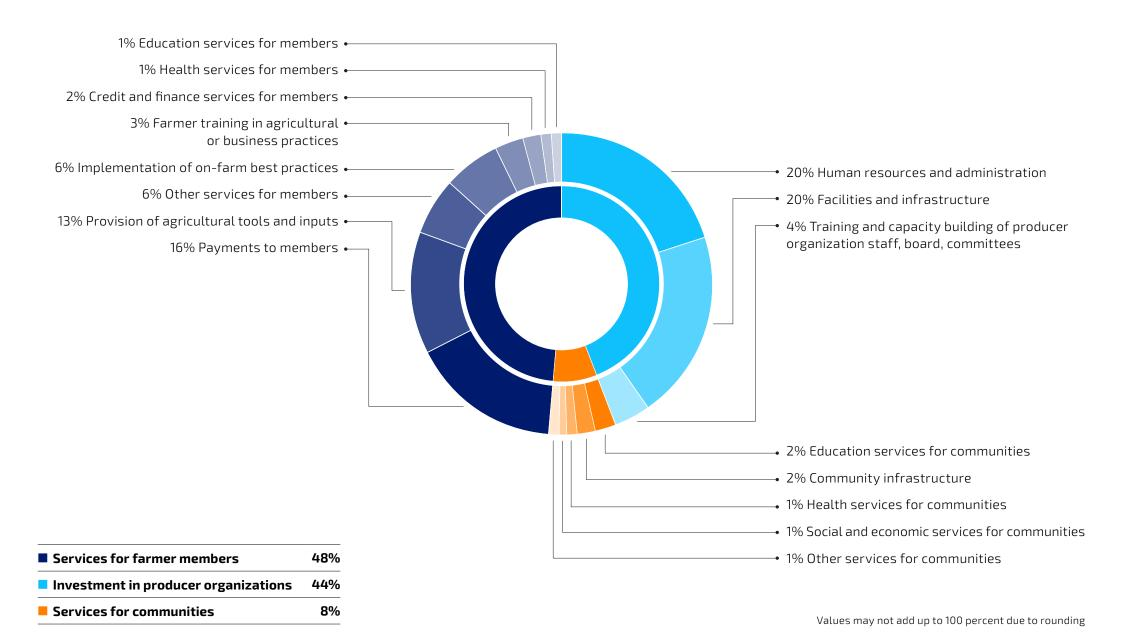
€191.0 million

€49.8 million

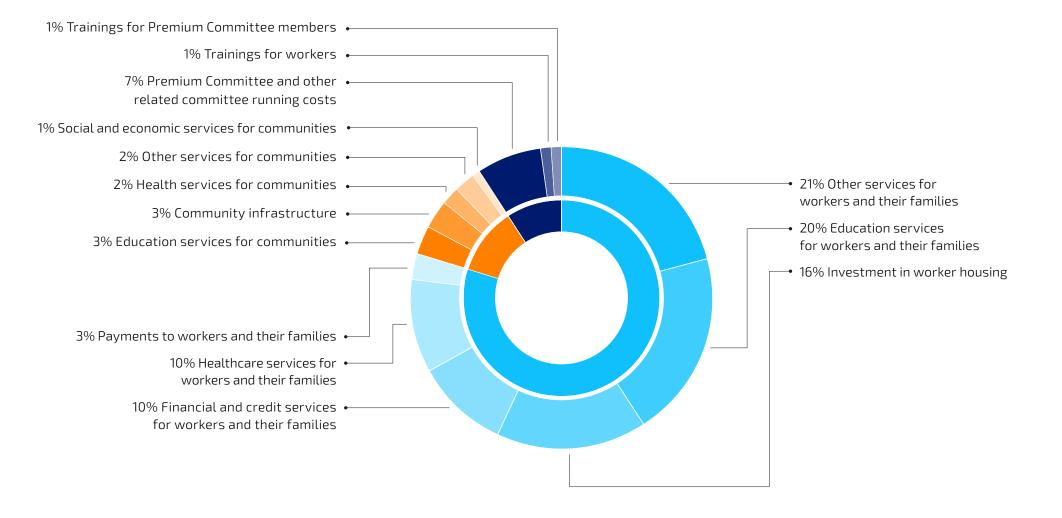
€14.4 million

Type of producer organization	Premium
SPO	€161.3 million
HLO	€28.2 million
Contract production	€1.5 million
Total	€191.0 million

USE OF FAIRTRADE PREMIUM BY SMALL-SCALE PRODUCER ORGANIZATIONS 2020

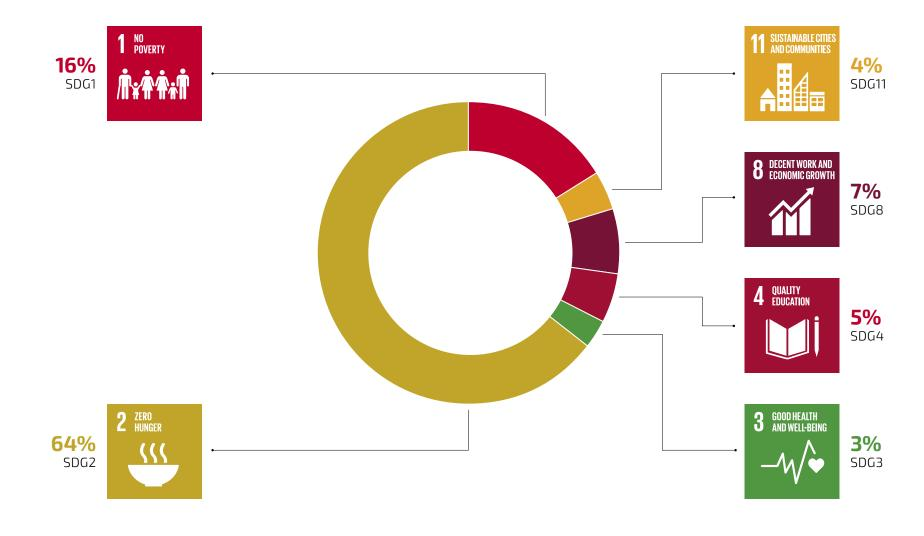


USE OF FAIRTRADE PREMIUM BY HIRED LABOUR ORGANIZATIONS 2020



Services for workers and their families	
Services for communities	12%
Training and empowerment of workers	9%

FAIRTRADE PREMIUM EXPENDITURE CONTRIBUTING TO THE UN'S SUSTAINABLE DEVELOPMENT GOALS (SDGS)



About the data in this report

The monitoring data in this report come from two sources: Fairtrace and CODImpact.

Fairtrace stores all transactions in a given year from Fairtrade Premium payers. Fairtrade Premium generated and sales volumes for the top seven products (bananas, cocoa, coffee, cotton, flowers and plants, sugar and tea) are reported through Fairtrace.

The CODImpact monitoring dataset contains data collected from producer organizations during audits. Not all producer organizations are audited in a given year, in which case the data are completed using the latest available record. CODImpact is the data source for production volume, area of cultivation, number of farmers and workers, and Fairtrade Premium use. It is also the source of Fairtrade sales and Premium data for all other products not in Fairtrace.

The data have been extensively checked and cleaned. However, in a monitoring project of this magnitude there may be some areas of inaccuracy, such as:

- There may be missing information from Fairtrade certified producer organizations that is not taken into account because of quality.
- There may be missing information in some questionnaires from certified producer organizations that was not reported by auditors.
- There may be wrong data or data that were not validated.
- Figures are subject to change. Data may change in the future after receiving new reports or as a result of continuous data quality checks.

The number of certified organizations is counted as the number of producer organizations at the end of the calendar year with any of the following certification statuses: certified, suspended or permission to trade.

Under the terms of confidentiality agreements with Fairtrade certified producer organizations, data may only be publicly reported in aggregate form. Displaying the data is restricted to not in any way expose sensitive information belonging to a single producer organization, Fairtrade Premium payer or trader. Where there are fewer than three Fairtrade certified producer organizations in a country, and market-sensitive business information could be deduced, we do not report aggregated data on the producer organizations.

Disclaimer

Fairtrade International is not responsible for the accuracy of the data. The report has been compiled to the best of our knowledge and is provided for informational purposes only. Fairtrade International reserves the right to update the monitoring data as new information becomes available. Data quality checks are performed continuously, thus the data presented can change in future reports. The data are provided 'as is' and no warranty of any kind is given for the accuracy and reliability of the data. Fairtrade International will not be liable for any claims or damages related to the quality and completeness of the data, as far as it is permitted under law.



Bonner Talweg 177, 53129 Bonn, Germany Telephone +49 (0) 228 94 92 30 \cdot Fax +49 (0) 228 24 21 713 info@fairtrade.net \cdot www.fairtrade.net